







Outdoor or indoor?



How many holds?





How to choose holds? Here are a few tipg!

The choice of climbing holds is an important step for the life of your climbing wall.

Outdoor or indoor use

For outdoor use, we recommend PolyEster holds.

Quantity

- For bouldering: use between 5 and 15 holds for a boulder 4.5 meters high.
- For lead: use 3 to 4 holds per meter for a hard route, and 6 to 7 holds for an easy route. Also, in order not to saturate your wall, we recommend to keep up a maximum 3 routes per climbing line.

Difficulty of the route

To help you in selecting holds, we offer a rating scale for each set. This is indicative of the complexity of the hold.



The size of the holds

It depends on their average diameter:



XS 0 to 5 cm



XL 16 to 22 cm



8 to 11 cm



A Mix



11 to 16 cm

Climbing Holds CHART



Feet

Generally small holds that can also be used as crimps.



Gaston

A sideways hold larger than a sidepull where the whole set of fingers are in contact.



Crimp

An incut edge that requires all the power in your fingers.



Jug

A incut hold big enough to grab hold of naturally. Come in a range of sizes from XXL for 2 hands down to fingers only.



Sloper

A large hold with no edge using all or part of the palm to grip.



Undercut

Where the gripped edge faces downwards.



Single tex

has texture on it.



Mono

A single finger pocket.



Rails

A longer thinner hold.



Edges/Ledges

A larger version of a crimp

where the thumb can be used

to stabilise the move.

Масго

Generally a very large hold made from glass fibre.



Volume

Made from ply in a multitude of designs.



FITTING METHODS

Screw on

2 options here, screw only or dual fix where enough screw holes have been added along with a bolt hole which can be plugged, Volumes are only ever screw on.

Bolt on

1 bolt hole with antirotation screw holes included to stop spinning.



Finishes

Where the whole hold



Dual tex

Only part of the hold is textured.



Pinch

Held using a squeezing grip.



Sidepull

Is what it says and can be any number of hold types set for this method.



Pocket

An incut edge that requires all the power in your fingers.



depending on the route setting?

Fixings

Here are most of the fixing tools we supply you and their recomended use.

To help you choose the right screws, you can refer to the « recommended screws » section that is specified in each product description. Please note that this information is not exhaustive and that the screw sizes may vary depending on the thickness of your wall

	REF.	NAME	RECOMMENDED USE
BOLTS & SCREWS	EQ877	CHC bolts M10*35	Full thread - For indoor bolt-on holds
	EQ878	CHC bolts M10*50	Full thread - For indoor bolt-on holds
	EQ879	CHC bolts M10*70	Full thread - For indoor bolt-on holds
	EQ880	CHC bolts M10*100	Full thread - For indoor bolt-on holds
	EQ881	CHC bolts M10*120	Standard - For indoor bolt-on holds
	EQ888	CHC bolts M10*140	Standard - For indoor bolt-on holds
	EQ882	CHC bolts M10*160	Standard - For indoor bolt-on holds
	EQ883	CHC bolts M10*180	Standard - For indoor bolt-on holds
	EQ002	FHC bolts M10*35	For indoor bolt-on holds
	EQ001	FHC bolts M10*50	For indoor bolt-on holds
	EQ003	FHC bolts M10*70	For indoor bolt-on holds
	EQ683	FHC bolts M10*100	For indoor bolt-on holds
	EQ684	FHC bolts M10*120	For indoor bolt-on holds
	EQ890	FHC bolts M10*140	For indoor bolt-on holds
	EQ891	FHC bolts M10*160	For indoor bolt-on holds
	EQ892	FHC bolts M10*180	For indoor bolt-on holds
	EQ006	FHC bolts M10*35 STAINLESS STEEL	For outdoor bolt-on holds
	EQ005	FHC bolts M10*50 STAINLESS STEEL	For outdoor bolt-on holds
	EQ007	FHC bolts M10*70 STAINLESS STEEL	For outdoor bolt-on holds
	EQ012	Wood screws 5*40	Use only on wood walls for anti-rotation and screw-on holds
	EQ024	Wood screws 5*70	Use only on wood walls for screw-on volumes
	EQ825	FHC tamper-proof bolts M10*35 STAINLESS STEEL	For playgrounds or unguarded walls Outdoor use
	EQ820	FHC tamper-proof bolts M10*50 STAINLESS STEEL	For playgrounds or unguarded walls Outdoor use
	EQ894	Torx woodscrews 5*40	Use only on wood walls for anti-rotation and screw-on holds
	EQ895	Torx woodscrews 5*70	Use only on wood walls for anti-rotation and screw-on holds
INSERTS	EQ100	Anchoring pins EAM 10*40	Use only on concrete walls Indoor use - For FHC bolts
	EQ101	Anchoring pins EAM 10*40 STAINLESS STEEL	Use only on concrete walls - Outdoor use - For FHC Stainless steel bolts
	EQ200	T-nut inserts M10	Use only on wood walls Indoor use For FHC bolts
	EQ201 + EQ023	L-shaped bolt-in inserts M10 + wood screws 4*16	Use only on wood walls Indoor use - For FHC bolts
	EQ896	Torx woodscrews 4*16	Use only on wood walls for anti-rotation and screw-on holds
TOOLING	EQ098	Allen key M6	To be used for FHC installation
	EQ889	Allen key M8	To be used for CHC installation
	EQ097	Allen key M6 FACOM in T shape	To be used for FHC installation
	EQ102	Expansion anchor H10	To be used for anchoring pins installation
	EQ821	Allen key for tamper-proof screws	To be used for FHC tamper-proof bolts installation



Our installation recommendations

To ensure safety, the climbing holds require special attention during assembly:

- We recommend the use of a torque wrench set to a maximum of 35 N.M.
- The surface must be flat, unbroken and clean.
- It is essential to use the holes provided for the anti-rotation screws.



Most of our holds are equipped with a dual fixing system that allows the use of different bolts:

- CNC M10 bolts (cylindrical-type)
- FHC M10 bolts (counter-sunk-type)

The holds colours

We offer a vast selection of colours.

PE POLYESTER

PU POLYURETHANE





















Black (RAL 9005)







Technical information

The materials

We use two materials for our climbing holds:

- **POLYURETHANE**: This material is both light and resistant to impact forces. We offer a different choice of colours: bright fluorescent (« fluro ») ones.
- **POLYESTER**: This is the traditional resin used for climbing holds. The touch is dry and the holds are resistant to abrasion.

Quality and certifications



The EPS system is a patented technology developed by EP CLIMBING. If a bolt-on hold should develop a crack or break across the fixing hole, the hold will remain in place connected together by the metal EPS component and the pieces will not fall. This system is implemented on all large volume PE holds.

• EN 12572-3: HOLDS CERTIFICATION All EP holds comply with the European standard for climbing holds. Rigorous tests are randomly carried out on the sets of holds.

• EN 1176-1: PLAYGROUND CERTIFICATION
EP Climbing offers a large range of holds that are certified to comply with the European standard for playgrounds. They can be used by children older than 2 years old.

Maintenance

Climbing holds must be cleaned regularly. Simply wash with warm water and a stiff brush. Do not use any solvent detergent that could weaken the hold. A damaged climbing hold cannot be repaired.

epclimbing.co

7



Menu

FIBREGLASS MACROS	
WOODEN VOLUMES	all de
SHAUNA COXSEY	1
ATAMI p.55 Waves inspiration	
SIMON p.61 Modern climbing style	
ESSENTIALS p.71 The essentials for setting up a wall	
STONE PULSE p.89 The grip and detail of granite	
PACKS	200000
KIDS	
TRAINING p.107 To reach new heights	(Carried
GREENHOLDS p.113 Proud distributor of Greenholds	•





Barchan Smooth Pack

- 3 macro 36*24*7 cm
- Recommended screws: 9 woodscrews 5*70

Ref. EMS116







Colour options: please refer to page 11



Barchan 1

- 1 macro 53*36*8 cm
- Recommended screws: 6 woodscrews 5*70

Ref. EMS119







Colour options: please refer to page 11



Barchan Jugs Pack

- 3 macro 36*24*7 cm
- Recommended screws: 9 woodscrews 5*70

Ref. EMS117







Colour options: please refer to page 11



Barchan 2

- 1 macro 53*35*8 cm
- Recommended screws: 6 woodscrews 5*70

Ref. EMS120









Colour options: please refer to page 11



12

Barchan Slopers Packs

- 2 macro 37*25*8 cm
- Recommended screws: 6 woodscrews 5*70

Ref. EMS118







Colour options: please refer to page 11



Barchan 3

- 1 macro 70*42*10 cm Recommended screws: 8 woodscrews 5*70

Ref. EMS121









Colour options: please refer to page 11



Barchan 4

- 1 macro70*42*10 cmRecommended screws: 6 woodscrews 5*70

Ref. EMS122







Colour options: please refer to page 11



Barchan 5

- 1 macro70*36*10 cmRecommended screws: 7 woodscrews 5*70

Ref. EMS123







Colour options: please refer to page 11



Barchan 6

- 1 macro70*42*12 cmRecommended screws: 6 woodscrews 5*70


Ref. EMS124







Colour options: please refer to page 11





Barchan 7

- 1 macro 70*42*12 cm
- Recommended screws: 7 woodscrews 5*70

Ref. EMS125







Colour options: please refer to page 11



Barchan Smooth XL2

- 1 macro 80*50*17 cm Recommended screws: 7 woodscrews 5*70
- Ref. EMS128







Colour options: please refer to page 11



Barchan 8

- 1 macro 70*43*13 cm
- Recommended screws: 7 woodscrews 5*70

Ref. EMS126







Colour options: please refer to page 11



Barchan Jugs XL1

- 1 macro 80*50*16 cm
- Recommended screws: 8 woodscrews 5*70

Ref. EMS129









Colour options: please refer to page 11



Barchan Smooth XL1

- 1 macro
- 81*50*14 cm Recommended screws: 8 woodscrews 5*70

Ref. EMS127







Colour options: please refer to page 11



Barchan Jugs XL2

- 1 macro 82*54*16 cm
- Recommended screws: 8 woodscrews 5*70

Ref. EMS130









Colour options: please refer to page 11



Eggcup S1

- 1 macro 39*39*8 cm
- Recommended screws: 6 woodscrews 5*70

Ref. EMS096





Colour options: please refer to page 9




Eggcup S2

- 1 macro •39*39*10 cm
- Recommended screws: 6 woodscrews 5*70

Ref. EMS097







Colour options: please refer to page 9



18

Eggcup S3

- 1 macro 38*38*16 cm
- Recommended screws: 6 woodscrews 5*70

Ref. EMS098







Colour options: please refer to page 9



Eggcup S4

- 1 macro 31*31*11 cm Recommended screws: 6 woodscrews 5*70

Ref. EMS114





Colour options: please refer to page 9




Eggcup S5

- 1 macro 36*36*11 cm
- Recommended screws: 6 woodscrews 5*70

Ref. EMS115





Colour options: please refer to page 9



Eggcup M1

- 1 macro54*54*16 cmRecommended screws: 6 woodscrews 5*70

Ref. EMS099





Colour options: please refer to page 9



Eggcup M2

- 1 macro 51*51*22 cm
- Recommended screws: 6 woodscrews 5*70

Ref. EMS100







Colour options: please refer to page 9

Dish S

- 1 macro 38*38*11
- Recommended screws: 6 woodscrews 5*70

Ref. EMS101





Colour options: please refer to page 9

Dish S2 • 1 macro

- •46*46*11 cm
- Recommended screws: 6 woodscrews 5*70









Colour options: please refer to page 9

Dish M1

- 1 macro
- 51*51*7 cm
- Recommended screws: 6 woodscrews 5*70

Ref. EMS103





Colour options: please refer to page 9

EPP

Dish M2

- 1 macro 62*62*13cm
- Recommended screws: 6 woodscrews 5*70

Ref. EMS104







Colour options: please refer to page 9



Dish L1

- 1 macro
- 62*62*18 cm
- Recommended screws: 6 woodscrews 5*70

Ref. EMS105





Colour options: please refer to page 9



Bucket M1

- 1 macro •65*65*18 cm
- Recommended screws: 6 woodscrews 5*70

Ref. EMS106







Colour options: please refer to page 9



Bucket M2

- 1 macro
- 65*65*19 cm
- Recommended screws: 6 woodscrews 5*70

Ref. EMS107







Colour options: please refer to page 9



Bucket L

- 1 macro 77*77*26cm Recommended screws: 6 woodscrews 5*70

Ref. EMS108







Colour options: please refer to page 9



Bucket XL

- 1 macro 80*80*30cm Recommended screws: 6 woodscrews 5*70

Ref. EMS109







Colour options: please refer to page 9



Bucket XXL

- 1 macro 100*100*30cm Recommended screws: 6 woodscrews 5*70

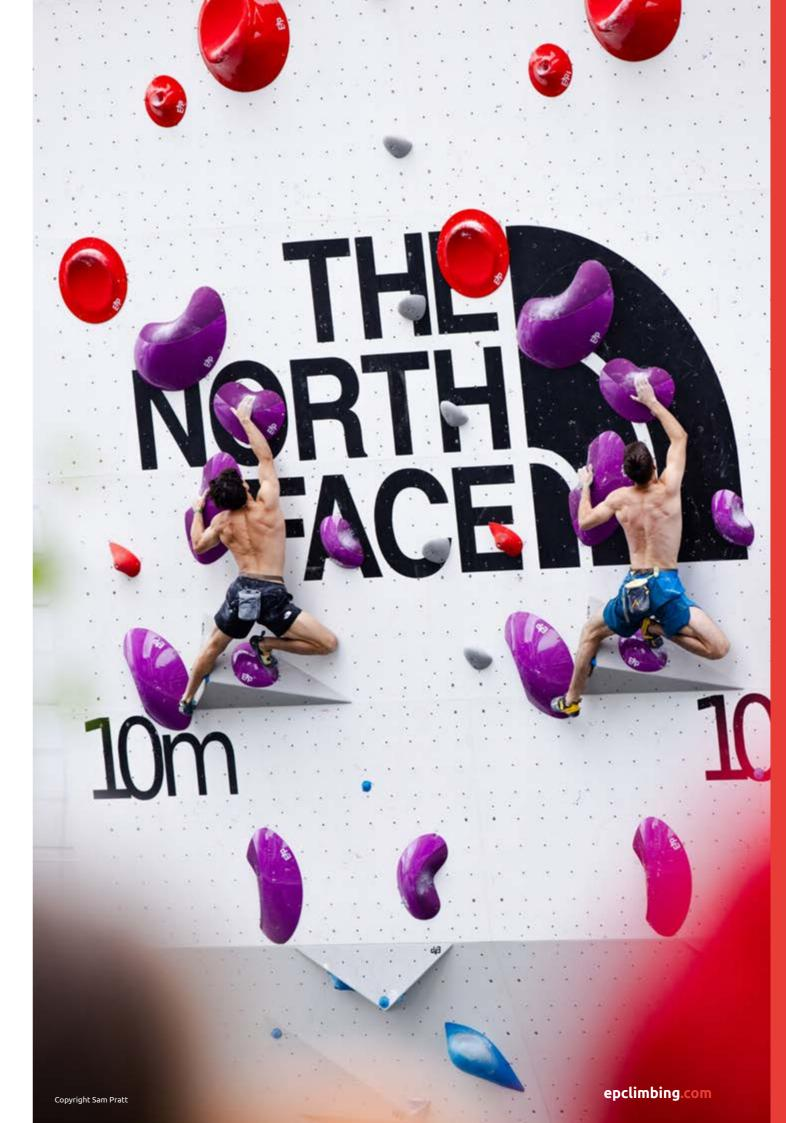
Ref. EMS110







Colour options: please refer to page 9





Ufo 1

- 1 macro72*72*26cmRecommended screws: 6 woodscrews 5*40

Ref. EMS090





Colour options: please refer to page 9



Orb 3

- 1 macro 53*53*29
- Recommended screws: 6 woodscrews 5*40

Ref. EMS093





Colour options: please refer to page 9



Orb 1

- 1 macro 74*78*33cm Recommended screws: 6 woodscrews 5*40

Ref. EMS091







Colour options: please refer to page 9



Orb 4

- 1 macro51*51*28cmRecommended screws: 6 woodscrews 5*40
- Ref. EMS094







Colour options: please refer to page 9



Orb 2

- 1 macro 40*41*20cm Recommended screws: 6 woodscrews 5*40

Ref. EMS092







Colour options: please refer to page 9



Ufo 2

- 1 macro 60*61*46cm Recommended screws: 10 woodscrews 5*40

Ref. EMS095







Colour options: please refer to page 9





26



Taijitu S

- 1 volume34*33*16cmRecommended screws: 4 wood screws 5*70

Ref. EMS111





Colour options: please refer to page 9



Taijitu M

- 1 volume55*51*26cmRecommended screws: 7 wood screws 5*70

Ref. EMS112







Colour options: please refer to page 9



Taijitu L

- 1 volume 83*80*40cm Recommended screws: 11 wood screws 5*70

Ref. EMS113





Colour options: please refer to page 9



Mini Barchan

- 15 holds
- XS & S
- Recommended screws:
- 33 woodscrews 5*40 Recycled TPU

Ref. EH673







Colour options:





Mini EggCups 2



- S
- Recommended screws: 24 woodscrews 5*40Recycled TPU

Ref. EH676







Colour options:





Mini Buckets

- 6 holds
- S & M
- Recommended screws: 18 woodscrews 5*40 • Recycled TPU

Ref. EH674







Colour options:





Mini Orb

- 10 holds
- S & M
- Recommended screws:
- 25 woodscrews 5*40 Recycled TPU

Ref. EH678



















Mini EggCups 1

- 8 holds
- S & M
- Recommended screws: 24 woodscrews 5*40 • Recycled TPU

Ref. EH675







Colour options:





Mini Ufos

- 10 holds
- S
- Recommended screws: 25 woodscrews 5*40
- Recycled TPU

Ref. EH679



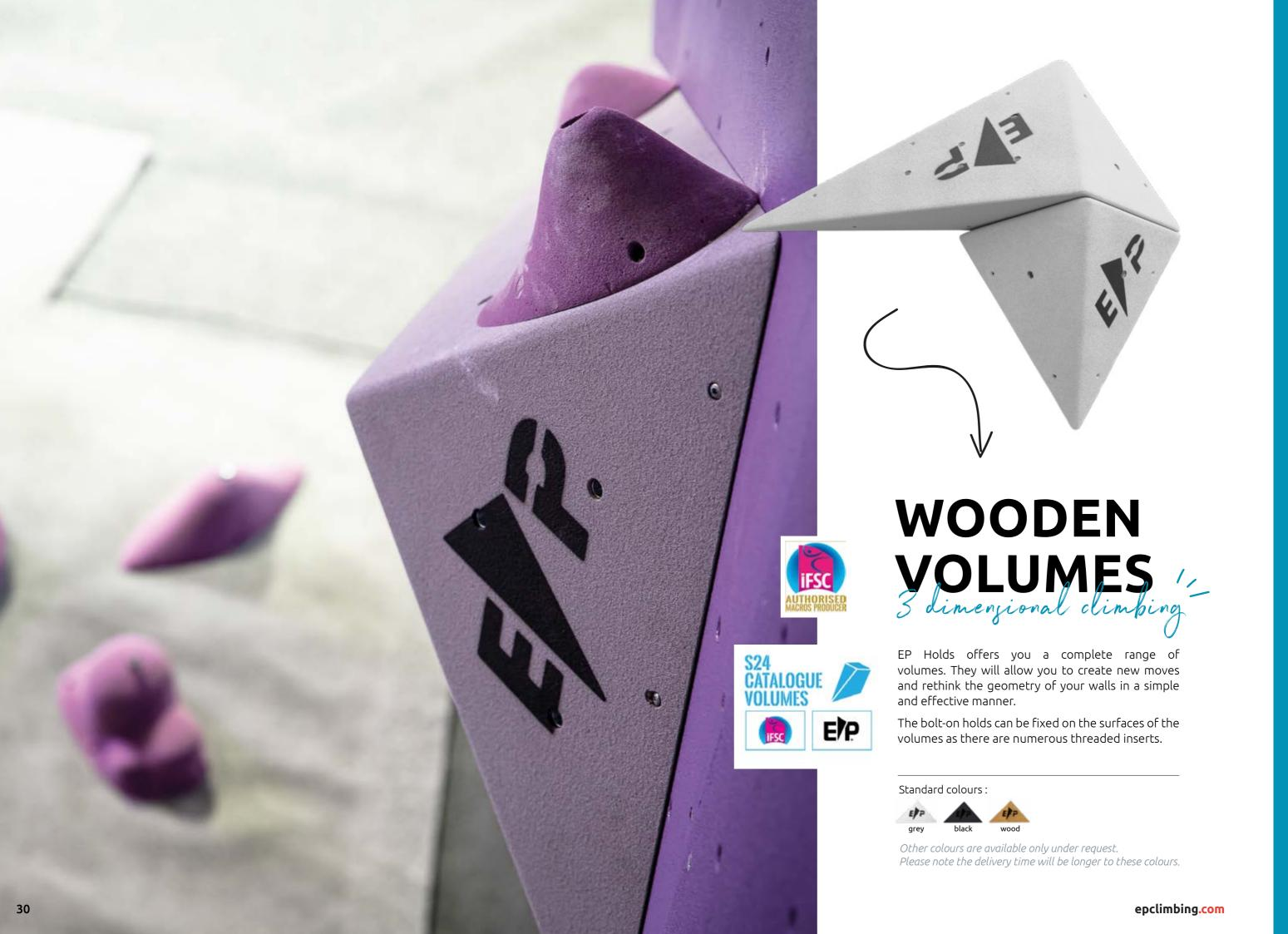












M 100 Skinny

- 1 volume 11*107*14cm
- Recommended screws: 7 woodscrews 5*70

Ref. EMS131









Colour options:







L 100 Skinny

- 1 volume 14*152*19cm Recommended screws: 10 woodscrews 5*70

Ref. EMS134













32

M 80 Skinny

- 1 volume 14*107*14cm
- Recommended screws: 7 woodscrews 5*70

Ref. EMS132

















L 80 Skinny




- 1 volume 17*152*19cm Recommended screws: 10 woodscrews 5*70

Ref. EMS135









Colour options:



M 60 Skinny

- 1 volume 18*107*14cm Recommended screws: 7 woodscrews 5*70



















- Recommended screws: 10 woodscrews 5*70

Ref. EMS136







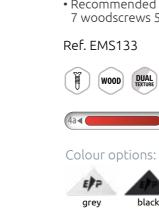


Colour options:













M 100 Nerve




- 1 volume 31*107*14cm
- Recommended screws: 8 woodscrews 5*70

Ref. EMS137







Colour options:







L 100 Nerve



- 1 volume 46*153*22cm Recommended screws: 11 woodscrews 5*70

Ref. EMS140







Colour options:







M 80 Nerve



- 1 volume 31*107*15cm Recommended screws: 8 woodscrews 5*70

Ref. EMS138













L 80 Nerve




- 1 volume 46*153*23cm
- Recommended screws: 11 woodscrews 5*70

Ref. EMS141









Colour options:












• 1 volume • 31*107*16cm • Recommended screws: 8 woodscrews 5*70

Ref. EMS139









Colour options:






















11 woodscrews 5*70















Amon

- 1 volume40*40*20cmRecommended screws: 8 wood screws 5*70


Ref. EMS079







Colour options: please refer to page 27



Osiris

- 1 volume40*35*20cmRecommended screws:6 wood screws 5*70


Ref. EMS069







Colour options: please refer to page 27



Horus

- 1 volume40*35*20cmRecommended screws:6 wood screws 5*70

Ref. EMS068







Colour options: please refer to page 27



Gizeh

- 3 volumes 3*20*18*10cm Recommended screws: 8 wood screws 5*70


Ref. EMS088







Colour options: please refer to page 27



Sobek

- 1 volume40*80*35cmRecommended screws:12 wood screws 5*70

Ref. EMS080





Colour options: please refer to page 27



Isis

- 1 volume 40*40*15cm
- Recommended screws: 4 wood screws 5*70


Ref. EMS087







Colour options: please refer to page 27



Cleopatra

- 1 volume 116*40*32cm
- Recommended screws: 13 wood screws 5*70


Ref. EMS066







Colour options: please refer to page 27



38

Ramses

- 2 volumes80*70*20cmRecommended screws:18 wood screws 5*70


Ref. EMS067







Colour options: please refer to page 27




Sphinx

- 1 volume 80*77*33cm
- Recommended screws: 14 wood screws 5*70

Ref. EMS065








Colour options: please refer to page 27

epclimbing.com

39



Imothep

- 2 volumes133*100*20cmRecommended screws: 20 wood screws 5*70


Ref. EMS070







Colour options: please refer to page 27



Keops

- 1 volume 80*70*32cm Recommended screws: 9 wood screws 5*70


Ref. EMS064







Colour options: please refer to page 27



Anubis

- 1 volume80*70*33cmRecommended screws:12 wood screws 5*70


Ref. EMS063







Colour options: please refer to page 27





SHAUNA COXSEY Fundamental climbing


movements

I am so excited to share the latest set of holds from my range with Entre-Prises. The vision for the latest set is that a routesetter could create an entire circuit with these holds alongside the previous range which is why I was really busy in creating lots of new shapes to add onto the collection!

Continuing the principles from the previous set, these holds are designed to interconnect with each other so setters can create stoppers or improve holds by pairing them together increasing the amount of possibilities for the setter.

It was so good seeing what setters produced with the last range and I am looking forward to what they come up with using this set in 2021!

Colour options : please refer to page 7





Shauna's Jugs L

- 3 holds
- Recommended screws: 11 wood screws 5*40

Ref. EH622









Shauna's Edges S

- 3 holds S
- Recommended screws: 9 wood screws 5*40

Ref. EH627









Shauna's Jugs XL

- 3 holds
- XL
- Recommended screws:
 3 bolt 10*70
 or 20 wood screws 5*40

Ref. EH623









Shauna's Edges M

- 3 holds M
- Recommended screws: 9 wood screws 5*40

Ref. EH599









Shauna's Jugs XXL

- 2 holds
- XXL
 Recommended screws:
 1 bolt 10*50 + 1 bolt 10*70
 or 8 wood screws 5*40

Ref. EH606









Shauna's Edges M 2

- 3 holds M Recommended screws: 9 wood screws 5*40

Ref. EH613











Shauna's Edges L

- 2 holds
- Recommended screws: 6 wood screws 5*40

Ref. EH604









Shauna's Pinches S

- 5 holds S
- Recommended screws: 10 wood scews 5*40

Ref. EH618









Shauna's Edges L 2

- 4 holds
- L Recommended screws: 13 wood screws 5*40

Ref. EH612











Shauna's Pinches L

- 2 holds
- Recommended screws: 2 bolts 10*70 or 7 wood screws 5*40

Ref. EH619









46

Shauna's Edges L 3

- •3 holds
- L Recommended screws: 9 wood screws 5*40

Ref. EH614











Shauna's Pinches XL

- 2 holds
- XL
- Recommended screws: 2 bolts 10*70 or 5 wood screws 5*40

Ref. EH600









Shauna's Pinches XL 2

- 3 holds
- XL
- Recommended screws: 3 bolts 10*100 or 12 wood screws 5*40

Ref. EH620









Shauna's Pinches XXL

- 2 holds XXL
- Recommended screws: 2 bolts 10*120 or 6 wood screws 5*40

Ref. EH629









48

Shauna's Flat XL

- 7 holds
- XL
- Recommended screws: 22 wood screws 5*40

Ref. EH615











Shauna's Rails M

- 12 holds M
- Recommended screws: 34 wood screws 5*40

Ref. EH634









Shauna's Rails L

- 2 holds
- Recommended screws: 6 wood screws 5*40

Ref. EH601









Shauna's Rails L2

- 2 holds
- Recommended screws: 2 bolts 10*70 or 8 wood screws 5*40

Ref. EH626











Shauna's Rails XL

- 2 holds XL
- Recommended screws: 10 wood screws 5*40

Ref. EH602







Shauna Coxsey



Shauna's Rails XL 2

- 2 holds
- XL
- Recommended screws: 10 wood screws 5*40

Ref. EH633









Shauna's Rails XXL

- 3 holds XXL
- Recommended screws: 1 bolt 10*70 + 2 bolts 10*100 or 12 wood screws 5*40

Ref. EH603 PU









Shauna's Rails XXL 2

- 2 holds
- XXL
- Recommended screws: 2 bolts 10*70 or 14 wood screws 5*40

Ref. EH632 (PU)









50

Shauna's Rails XXL 3

- 3 holds
- XXL
- Recommended screws: 3 bolts 10*100 or 13 wood screws 5*40

Ref. EH582 PU







Shauna's Slopers L


- 4 holds
- Recommended screws: 14 wood screws 5*40

Ref. EH624









Shauna's Slopers XL

- 2 holds
- XL
- Recommended screws: 7 wood screws 5*40

Ref. EH605











Shauna's Slopers XL 2

- 5 holds
- XL
- Recommended screws: 5 bolt 10*100
- + 18 wood screws 5*40

Ref. EH621









Shauna's Slopers XL 3

- 3 holds
- XL
 Recommended screws:
 1 bolt 10*100
 + 15 wood screws 5*40

Ref. EH625









Shauna's Slopers XXL

- 1 holdXXLRecommended screws: 1 bolt 10*140 or 7 wood screws 5*40

Ref. EH635





Shauna's Giga Sloper 1

- 1 holds
- Recommended screws: 9 wood screws 5*40

Ref. EH630







Shauna's Giga Sloper 2

- 1 holdsXXLRecommended screws: 1 bolt 10*160 or 8 wood screws 5*40

Ref. EH631









Shauna's Triangles L

- 3 holds
- Recommended screws: 11 wood screws 5*40

Ref. EH617









Shauna's Triangles XL

- 3 holds
- Recommended screws: 9 wood screws 5*40

ef. EH616













ATAMI Naves inspiration -

Parisian duo, Bleaujob is route setting in all its facets.

From competition to climbing gyms, we were keen to offer a range that would be accessible to as many people as possible.

The shapes are more voluminous and allow 3D climbing, something to play with from beginner to expert.

Atami (wave in Japanese), shaped under «la dent de Crolles», Rhône Alpes, offers a whole range of outstanding shapes.

Colour options : please refer to page 7

Atami Feet XS

- 7 holds XS
- Recommended screws: 13 wood screws 5*40

Ref. EH637







Atami Jugs L

- 3 holds L
- Recommended screws: 3 bolt 10*50 or 12 wood screws 5*40

Ref. EH640







Atami Feet S

- 8 holds S
- Recommended screws: 17 wood screws 5*40

Ref. EH638







Atami Jugs XL1

- 3 holds XL
- Recommended screws: 3 bolt 10*100 or 12 wood screws 5*40

Ref. EH641









Atami Jugs M

- 4 holds
- Recommended screws: 15 wood screws 5*40

Ref. EH639







Atami Jugs XL2

- 3 holds XL
- Recommended screws: 3 bolt 10*120 or 12 wood screws 5*40

Ref. EH642





epclimbing.com 56

57



Atami Jugs XXL 1

- 2 holdsXXLRecommended screws: 10 wood screws 5*40

Ref. EH643







Atami Jugs XXL2

- 2 holds
 XXL
 Recommended screws:
 2 bolts 10*120
 or 8 wood screws 5*40

Ref. EH644










Atami Giga Jug

- 1 MACRO Recommended screws: 6 wood screws 5*40

Ref. EH645











Simon's Feets S

- 10 holds
- S
- Recommended screws: 20 wood screws 5*40

Ref. EH653







Simon's Triangles XL

- 3 holds XL
- Recommended screws: 1 bolt 10 *100 + 10 wood screws 5*40

Ref. EH646







Simon's Edges S

- 5 holds S
- Recommended screws: 10 wood screws 5*40

Ref. EH651







Simon's Jugs L

- 4 holds
- Recommended screws:
 4 bolts 10*100
 or 12 wood screws 5*40

Ref. EH649







Simon's Edges M

- 5 holds M
- Recommended screws: 10 wood screws 5*40

Ref. EH652







Simon's Jugs XL 1

- 3 holds
- XL
- Recommended screws: 3 bolts 10*100 or 9 wood screws 5*40

Ref. EH647







Simon's Jugs M

- 5 holds
- Recommended screws: 5 bolts 10 *70 or 15 wood screws 5*40

Ref. EH650







Simon's Jugs XL 2

- 3 holds
- XL
- Recommended screws: 3 bolts 10*100 or 12 wood screws 5*40

Ref. EH648





Drop Pinches L

- 5 holds
- L
- Recommended screws: 1 bolt 10 *100 + 3 bolts 10*120 + 1 bolt 10*140 or 19 wood screws 5*40

Ref. EH581







Bowl Jug XXL 1

- 1 hold XXL
- Recommended screws: 1 bolt 10*120 or 5 wood screws 5*40

Ref. EH590







Drop Pinches XL

- 5 holds XL
- Recommended screws: 2 bolts 10*100 + 1 bolt 10 *120 + 1 bolt 10*140 or 25 wood screws 5*40

Ref. EH580








Bowl Jug XXL 2

- 1 hold XXL
- Recommended screws: 1 bolt 10*160 or 6 wood screws 5*40

Ref. EH591







64

Blob Pinches XL

- 3 holds
- XL Recommended screws: 3 bolts 10*120 or 16 wood screws 5*40

Ref. EH576








Bowl Jug XXL 3

- 1 hold XXL
- Recommended screws: 1 bolt 10*70 or 5 wood screws 5*40

Ref. EH593







Drop Slopers L

- 5 holds
- L Recommended screws: 20 wood screws 5*40

Ref. EH592









Drop Sloper XXL 2

- 1 hold
- XXL Recommended screws: 9 wood screws 5*40

Ref. EH587








Drop Sloper XXL 1

- 1 holdXXLRecommended screws:1 bolt 10*160or 7 wood screws 5*40

Ref. EH585









Drop Sloper XXL 3

- 1 hold XXL
- Recommended screws: 6 wood screws 5*40

Ref. EH586









Drop Sloper XXL 4

- 1 hold
- XXL
 Recommended screws:
 6 wood screws 5*40


Ref. EH654












Gold Pack Small

- 20 holds S/M
- Recommended screws: 20 bolts 10*50 + 20 woodscrews 5*40

Ref. EH655







Gold Pack Large

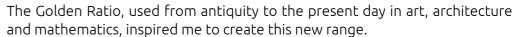
- 20 holds
- Recommended screws: 60 bolts 10*70 + 55 woodscrews 5*40

Ref. EH656










The concepts of geometry, harmony and scale give this range a strong identity.

Working on a rectangular design with pure geometric dimensions allowed me to imagine an endless variety of combinations of sizes and grips.







Vulkan

- 3 holds
- Recommended screws: 12 woodscrews 5*70

Ref. EH662









Vulkan L

- 1 hold
- Recommended screws: 4 woodscrews 5*70

Ref. EH663









Vulkan XL

- 1 hold
- XL
- Recommended screws: 4 woodscrews 5*70

Ref. EH664








Vulkan XXL

- 1 hold
- XXL
- Recommended screws: 4 woodscrews 5*70

Ref. EH665












Essential Feet XS

- 10 holds
- XS
- Recommended screws: 10 bolts 10*35 + 10 wood screws 5*40

Ref. EH362







Triangle Feet XS


- 20 holds
- XS
- Recommended screws: 43 wood screws 5*40

Ref. EH546









Macro Feet XS

- 20 holds
- XS
- Recommended screws: 42 Wood screws 5*40

Ref. EH563









74

Climper Feet XS

- 20 holds
- XS
- Recommended screws: 40 wood screws 5*40

Ref. EH550









Pyramid Feet S

- 10 holds
- Recommended screws: 7 bolts 10*50 + 3 bolts 10*35

Ref. EH574







Round Feet S

- 10 holds
- S
- Recommended screws: 7 bolts 10*50 + 3 bolts 10*35

Ref. EH573








Organic Feet S

- 10 holds
- Recommended screws: 2 bolts 10*35 + 8 bolts 10*50

Ref. EH571







Crater Feet S

- 10 holds
- Recommended screws: 10 bolts 10*35

Ref. EH572







76



Wave Edges S

- 10 holds
- S
- Recommended screws: 25 wood screws 5*40

Ref. EH533









Cuboïd

- 10 holds
- M/L
- Recommended screws: 2 bolts 10*35 + 4 bolts 10*50 + 4 bolts 10*70 + 6 woodscrews 5* 40

Ref. EH657







Round Edges M

- 10 holds
- M
- Recommended screws: 10 bolts 10*35 + 10 wood screws 5*40 or 20 wood screws 5*40

Ref. EH670








Wing Edges M

- 5 holds
- M
- Recommended screws: 3 bolts 10 *35 + 5 wood screws 5*40 or 13 wood screws 5*40

Ref. EH579







Triangle Edges L

- 22 holds
- L
 Recommended screws:
 10 bolts 10*50
 + 24 wood screws 5*40
- Ref. EH377








Shield Edges XL

- 3 holds
- XL
- Recommended screws:
 2 bolts 10*50 + 1 bolt 10*70
 or 12 wood screws 5*40

Ref. EH583







Shield Pinches M

- 5 holds
- M
- Recommended screws: 5 bolts 10*70 or 15 wood screws 5*40

Ref. EH589







Shield Edges XXL

- 2 holds
- XXL
- Recommended screws: 1 bolt 10*100 + 1 bolt 10*120 or 12 wood screws 5*40

Ref. EH577







Drained Pinches M

- 10 holds
- M
- Recommended screws: 10 bolts 10*50 + 10 wood screws 5*40 or 20 wood screws 5*40

Ref. EH666







78

Kayak Edges XXL

- 3 holds
- XXL
- Recommended screws: 1 bolt 10*50 + 2 bolts 10*70 or 13 wood screws 5*40

Ref. EH559







Bubble Pinches L

- 6 holds
- L
- Recommended screws: 4 bolts 10*70 + 2 bolts 10*100
- + 6 wood screws 5*40

Ref. EH671





epclimbing.com

79



Asteroid Pinches XL

- 3 holds
- XL
- Recommended screws: 2 bolts 10*70 + 1 bolt 10*100 + 3 wood screws 5*40

Ref. EH569







Easy Pockets L

- 10 holds L
- Recommended screws: 10 bolts 10*50 + 10 wood screws 5*40

Ref. EH125








Whale Pinch XXL

- 1 hold XXL
- Recommended screws: 1 bolt 10*140 + 1 wood screw 5*40

Ref. EH570







Hard Pockets L

- 10 holds
- L
- Recommended screws:
 10 bolts 10*50
 + 10 wood screws 5*40
 or 20 wood screws 5*40

Ref. EH669







82



Flakes Jugs M 2


- 20 holds
- Recommended screws: 20 bolts 10*50 + 20 wood screws

Ref. EH668









Flakes Jugs M 1

- 20 holds
- Recommended screws: 20 bolts 10*50 + 20 wood screws 5*40
- Ref. EH667







Double Jugs L

- 15 holds
- Recommended screws: 15 bolts 10*50 + 15 wood screws 5*40
- Ref. EH313







Handle Jugs XL

- 10 holds
- XL Recommended screws: 10 bolts 10*50 + 10 wood screws 5*40

Ref. EH331







Flakes Jugs L1

- 10 holds
- Recommended screws: 10 bolts 10*70 + 10 wood screws 5*40

Ref. EH384









Flakes Jugs L 2

- 5 holds L
- Recommended screws: 5 bolts 10*70
- + 5 wood screws 5*40

Ref. EH385







Flakes Jugs XL

- 5 holds XL
- Recommended screws: 5 bolts 10*70

Ref. EH588







Eclipse Jug XXL

- 1 hold
- XXL
- Recommended screws: 1 bolt 10*70 or 5 wood screws 5*40

Ref. EH584









Sander's Slopers L

- 10 holds
- Recommended screws: 10 bolts 10*70 + 10 wood screws 5*40

Ref. EH508







Fat Jug XXL

- 1 hold
- XXL
- Recommended screws: 1 bolt 10*50 + 1 wood screw 5*40

Ref. EH515







Marc's Slopers XL

- 5 holds
- XL
 Recommended screws:
 4 bolts 10*70 + 1 bolt 10*100
 + 5 wood screws 5*40
 or 20 wood screws 5*40

Ref. EH536







Moon Jugs XXL

- 3 holds XXL
- Recommended screws: 2 bolts 10*140 + 1 bolt 10*160 or 16 wood screws 5*40

Ref. EH558







Triangle Slopers XL

- 3 holds
- XL
- Recommended screws: 1 bolt 10*140 + 2 bolts 10*110 + 3 wood screws 5*40 or 9 wood screws 5*40

Ref. EH535







Triangle Sloper XXL

- 1 hold
 XXL
 Recommended screws:
 1 bolt 10*140
 + 1 wood screw 5*40
 or 3 wood screws 5*40

Ref. EH539







Eclipse Slopers XXL

- 3 holds
 XXL
 Recommended screws:
 2 bolts 10*100 + 1 bolt 10*70
 + 3 wood screws 5*40
 or 6 wood screws 5*40

Ref. EH547








Eclipse Sloper XXL


- 1 hold XXL
- Recommended screws: 1 bolt 10*100 or 4 wood screws 5*40


Ref. EH561












Pulse Feet XS

- 10 holds
- XS
- Recommended screws: 10 bolts 10*35 + 10 wood screws 5*40
- Ref. EH526








Pulse Jugs M

- 8 holds M
- Recommended screws: 8 bolts 10*50 + 8 wood screws 5*40
- Ref. EH529







Pulse Feet S

- 15 holds
- S
- Recommended screws: 15 bolts 10*50 + 15 wood screws 5*40
- Ref. EH527








Pulse Jugs XL

- 5 holds
- XL
 Recommended screws:
 5 bolts 10*70
 + 5 wood screws 5*40

Ref. EH519







Pulse Edges M

- 7 holds
- M
- Recommended screws: 7 bolts 10*50 + 7 wood screws 5*40

Ref. EH528







Pulse Pinches M

- 10 holds
- M
- Recommended screws: 10 bolts 10*70 + 10 wood screws 5*40

Ref. EH521








Pulse Pack

- 30 holds
 A
 Recommended screws: 30 bolts 10*50 + 30 wood screws 5*40

Ref. EH520









PACKS Ready to use routes and bouldering problems This range of packs offers and solutions are solved.

This range of packs offers sets of different sizes and various holds. According to the type of pack, the holds can be used for bouldering or lead walls. They allow easy route-setting at a lower cost.

Their adaptability is perfect for communities and intensive use.


Colour options : please refer to page 7

Chill Out 30

- 30 holds
- A
- Recommended screws: 30 bolts 10*70 + 30 wood screws 5*40

Ref. EH555







Chill Out 40

- 40 holds
- Recommended screws: 40 bolts 10*70 + 40 wood screws 5*40

Ref. EH557







Club 3


- 50 holds
- Recommended screws: 40 bolts 10*50 + 10 bolts 10*70 + 50 wood screws 5*40

Ref. EH148









Lead Setting 40

- 40 holds
- Recommended screws: 15 bolts 10*35 + 25 bolts 10*50 + 40 wood screws 5*40
- Provided with a route setting Kit

Ref. EH554







Club 50

- 50 holds
- A
 Recommended screws:
 40 bolts 10*50 + 10 bolts 10*70
 + 50 wood screws 5*40

Ref. EH332













Funny Faces

- 15 holds
- Recommended screws: 15 bolts 10*70 + 15 wood screws 5*40

Ref. EH672







Smiley

- 5 holds
- Recommended screws: 5 bolts 10*70 + 5 wood screws 5*40
- Ref. EH610







Joysticks

- 3 holds
- XL
- Recommended screws: 5 bolts 10*70 + 5 wood screws 5*40
- Ref. EH611





Alphabet

- 26 holds
- Recommended screws: 26 bolts 10*50

Ref. EH066









Kids

- 20 holds
- M
- Recommended screws: 20 bolts 10*50 + 20 wood screws 5*40

Ref. EH074







Numbers


- 10 holds
- Recommended screws: 10 bolts 10*50

Ref. EH067









Kids 2

- 20 holds
- Recommended screws: 20 bolts 10*50 + 20 wood screws 5*40

Ref. EH323







Kineduc

- 16 holds
- Recommended screws: 16 bolts 10*50 + 16 woodscrews 5* 40

Ref. EH380









Climb-it

- 20 holds
- M
- Recommended screws: 20 bolts 10*50 + 20 wood screws 5*40

Ref. EH129







102



Tic

- 20 holds
- M
- Recommended screws: 20 bolts 10*50 + 20 woodscrews 5*40

Ref. EH134












Instinct 2

- 22 holds M
- Recommended screws: 22 bolts 10*50 + 22 wood screws 5*40
- Ref. EH355







Tac

- 10 holds
- Recommended screws: 10 bolts 10*50

Ref. EH135









Pedagogs

- 40 holds
 M
 Recommended screws:
 40 bolts 10*50
 + 30 woodscrews 5*40

Ref. EHN001











Toe

- 10 holds
- M
- Recommended screws: 10 bolts 10*50 + 10 wood screws 5*40

Ref. EH136











Didactics

- 50 holds M
- Recommended screws: 50 bolts 10*50 + 20 wood screws 5*40
- Ref. EHN002













Campus Sphere M

- 2 holds M
- Recommended screws: 2 bolts 10*100

Ref. EH545







Campus Crimps

- 4 holds38*2*5cmRecommended screws: 16 wood screws 5*40

Ref. EH542













Campus Sphere L

- 2 holds
- Recommended screws: 2 bolts 10*100

Ref. EH543







Campus Edges

- 4 holds38*3*5cmRecommended screws: 16 wood screws 5*50

Ref. EH541







Campus Sphere XL

- 2 holds XL
- Recommended screws: 2 bolts 10*100

Ref. EH544







Campus Jugs

- 4 holds38*4*5cmRecommended screws: 16 wood screws 5*70

Ref. EH540

















Hangtime 2

- 1 board 55*16*6cm Screws included: 3 wood screws 5*60

Ref. EA009











Kineboard

- 1 board60*20*12cmScrews included:4 wood screws 5*60

Ref. EA007








OFFICIAL DISTRIBUTOR OF LEMUR TRAINING BOARDS



Diversify your training area by including a Lemur board, with the **Kilter** or **Tension 2** systems.













GREENHOLDS

Proud distributor
of greenholds

Beginning with both training and downclimbing holds, you can reduce your carbon footprint with Greenholds' climbing holds, 100% recyclable and made of raw materials from waste streams.

These wear-resistant, lightweight and easy-to-clean climbing holds deliver both high-end performance and a solution that protects the planet.

115

Campus Balls 40

- 2 holds
- M
- SlopersRecommended screws:2 bolts 10*35Recycled PA

Ref. CB0040





Campus Rungs 25

- 2 holds M

- Edges
 Recommended screws:
 2 bolts 10*35
 + 4 woodscrews 5*40
 Recycled PA

Ref. CR0025





Campus Balls 55

- 2 holds
 M
 Slopers
 Recommended screws:
 2 bolts 10*50
 Recycled PA

Ref. CB0055





Campus Rungs 30

- 2 holds
 M
 Edges
 Recommended screws:
 2 bolts 10*35
 + 4 woodscrews 5*40
 Recycled PA

Ref. CR0030






Campus Balls 70

- 2 holds
 M
 Slopers
 Recommended screws:
 2 bolts 10*70
 Recycled PA

Ref. CB0070





Campus Rungs 35

- 2 holds M

- M
 Edges
 Recommended screws:
 2 bolts 10*35
 + 4 woodscrews 5*40
 Recycled PA

Ref. CR0035



System Disk 10

- 2 holds
- Edges
- Recommended screws:
- 2 bolts 10*50 Recycled PA

Ref. SD100







System Disk 18

- 2 holds

- EdgesRecommended screws:
- 2 bolts 10*50 Recycled PA

Ref. SD180






Down Climb Jug

- 1 hold
- Jug
- Recommended screws: 1 bolts 10*50
- + 1 woodscrew 5*40
- Recycled PA

Ref. DCJ001






System disk set 18 holds

- Made of 6 SD100 and 12 SD180Recommended screws:
- 18 bolts 10*50
 Colors: all green or all black
 Recycled PA

Ref. SDset0018






System disk set 27 holds

- Made of 9 SD100 and 18 SD180
- Recommended screws: 27 bolts 10*50
- Colors: all green or all blackRecycled PA

Ref. SDset0027






System disk set 36 holds

- Made of 12 SD100 and 24 SD180
- Recommended screws:
 36 bolts 10*50
 Colors: all green or all black
 Recycled PA

Ref. SDset0036





System disk set 45 holds

- Made of 15 SD100 and 30 SD180
- Recommended screws:
 45 bolts 10*50
 Colors: all green or all black
- Recycled PA

Ref. SDset0045






Campus Board set 60 holds

- Full board set of 5 layers made of CR0025, CR0030, CR0035, CB0040, CB0055 and CB0070
 Recommended screws: 60 bolts 10*50 + 60 woodscrews 5*40
 Colors: all green, all black or mixed
 Recycled PA

Ref. CBset0050






Campus Board set 84 holds

- Full board set of 7 layers made of CR0025, CR0030, CR0035, CB0040, CB0055 and CB0070
 Recommended screws: 84 bolts 10*50 + 84 woodscrews 5*40
 Colors: all green, all black or mixed
 Recycled PA

Ref. CBset0070






Campus Board set 108 holds

- Full board set of 9 layers made of CR0025, CR0030, CR0035, CB0040, CB0055 and CB0070
- Recommended screws: 108 bolts 10*50
- + 108 woodscrews 5*40
 Colors: all green, all black or mixed
 Recycled PA

Ref. CBset0090





Set ONE



- 4 holds
- Recommended screws: 4 bolts 10*50 +8 wood screws 5*40 Recycled PA

Ref. CHsetES001





Set FOUR



- 5 holds XL
- Recommended screws: 5 bolts 10*50 + 15 wood screws 5*40 Recycled PA

Ref. CHsetES004





Set TWO



- 6 holds
- Recommended screws:
 6 bolts 10*50
 + 18 wood screws 5*40
 Recycled PA

Ref. CHsetES002





Set FIVE



- 6 holds
- XL
- Recommended screws:
 6 bolts 10*50
 + 18 wood screws 5*40
 Recycled PA

Ref. CHsetES005





Set THREE



- 7 holds
- Recommended screws:
 7 bolts 10*50
 + 21 wood screws 5*40
 Recycled PA

Ref. CHsetES003





Set SIX



- 6 holds XL
- Recommended screws: 6 bolts 10*50 + 18 wood screws 5*40 Recycled PA

Ref. CHsetES006





Set SEVEN



- 4 holds
- XL
- Recommended screws: 4 bolts 10*50 + 8 wood screws 5*40 Recycled PA

Ref. CHsetES007





Set 40's



- 25 holds
 L & XL
 Recommended screws:
 25 bolts 10*50
 + 72 wood screws 5*40
 Recycled PA

Ref. CHsetES400





Set EIGHT



- 4 holds
- XL
- Recommended screws: 4 bolts 10*50
- + 14 wood screws 5*40 Recycled PA

Ref. CHsetES008





Set 60's



- 21 holds L & XL
- Recommended screws: 21 bolts 10*50 + 60 wood screws 5*40
- Recycled PA

Ref. CHsetES600





Set NINE



- 4 holds
- XL
- Recommended screws:
 4 bolts 10*50
 + 12 wood screws 5*40
 Recycled PA

Ref. CHsetES009





Set ALL



- 46 holdsL & XLRecommended screws:46 bolts 10*50
- + 132 wood screws 5*40
- Recycled PA

Ref. CHsetES900



